

# NATURALS PALETTE

The colors from our Naturals Palette have been carefully selected to support a therapeutic environment that helps reduce tension, assists in behavior modification and enhances the safety of both residents and staff.


Research indicates that interiors with an interesting use of color that are not overly neutral can:


- Balance the mental equilibrium of residents
- Reduce behavioral discord
- Promote dignity and encourage socialization
- Create relaxing environments to enable rest and encourage faster healing
- In general, improve resident and staff morale

When applied with understanding and purpose, color can be used to promote selfconfidence, uplift the spirit, soothe the psyche and be a positive distraction among residents. The colors in the Natural Palette have shown to address three primary human elements:

- Familiarity A sense of connection with the outside world.
- Stress Reduction Calming and lifting the human spirit.
- Morale Improvement Humanizing and supporting a feeling of normality.

Each color option in the Naturals Palette is designed to work together to deliver a seamless transition from room to room and promote a sense of health, well-being and sustainability throughout the entire facility.





#### TWILIGHT

Peaceful, tranquil and thoughtful. A quiet lake, a distant mountain. A comforting neutral that partners well with others to create depth or act as a soft contrast. It promotes mental stability while relaxing the mind and body.



Crisp, cool and refreshing. Clear coastal skies, a calm marina. It's the perfect partner for all palettes. It stimulates clear thoughts and heightens concentration.


# CLAY

Rustic, grounding and stable. The color of sundried soil, cocoa, and terracotta. A foundational neutral that pairs well with other color options. It's warm, welcoming and inspires optimism.



Organic, floral and natural. A morning dew, a foggy northern forest. A balanced tone that is an ideal complement to every color. Its calming properties help to diffuse anxiety and soothe the mind.

Timeless, everlasting and refined. The color of stone and rock. Subtle, yet strong, it allows other colors and materials to take center stage. It offers structure and strength. Reliable, practical and versatile. The color of feathers, pebbles, and weathered wood. A strong neutral with an honest voice. It conveys a sense of balance and stability.



#### PATIENT ROOM

By incorporating natural colors and textures into patient rooms, facilities can establish an environment that fosters a healing atmosphere, enhances patient comfort, and supports the therapeutic process. Earthy greens, like Sage, help diffuse patient anxiety and soften their transition to a new environment. A warm, homelike atmosphere can be established by implementing furniture constructed using our unique TruGrain<sup>™</sup> polymer formulation, a highly durable and easy to clean polymer designed to mimic the warmth of natural wood.



#### WELCOMING & WAITING

A good first impression can set the tone for a patient's entire stay. The strategic use of design elements in welcoming and waiting areas, like the use of natural light, soothing colors and comforting textures, help to relax the mind and body. The incorporation of plants and natural wood tones creates a connection to nature that helps blur the lines between interior and exterior, reducing patient apprehension and agitation.



#### VISITATION

A well-designed visitation area can improve the overall perception of the facility, both among visitors and within the broader community. The considerate use of color and the integration of organic artwork helps increase morale and reduces the potential for conflict. Access to natural light has been shown to improve mood and enhance well-being. Effective use of natural lighting also creates an opportunity to rely less on artificial lighting, which can save on energy costs and reduce the environmental impact of the facility.




#### DAYROOM

As the area in which residents spend the majority of their waking hours, it's vital for dayrooms to closely reflect a normalized environment that mirrors life outside the facility. An open-plan concept that provides multiple settings for use throughout the day can help support residents on their journey towards rehabilitation while still maintaining high levels of safety, security and cleanliness. Earthy greens, neutral accents and simple pattern flooring help to promote a calm, relaxed environment.



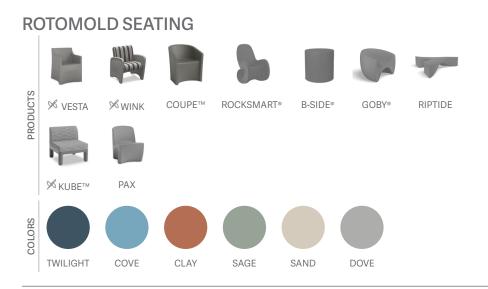
#### DINING

Dining areas should employ a combination of design elements to create a warm and welcoming ambiance that allows residents to feel more at ease in a space that may be unfamiliar to them. An open floor plan, coupled with the application of contrasting colors, can help combat a perception of crowdedness in these areas by adding visual interest and depth. The installation of furniture with wood accents helps provide a touch of natural beauty and a sense of familiarity that fosters a homey atmosphere. Patterned fabrics can be used to add energy and liveliness to the space, supporting a pleasant environment for residents to gather and socialize.



#### **GROUP ROOM**

Transitional housing facilities are faced with the daunting task of establishing a comforting and supportive environment that caters to the needs of several individuals at once. Areas like group rooms can achieve a warm, homelike atmosphere by incorporating a variety of design concepts, such as utilizing furniture with wood accents or displaying relaxing wall murals. To mitigate feelings of crowding, flooring should feature neutral color tones and be supported by an abundance of natural light.



FORTÉ<sup>®</sup> SEATING



# **STACKING CHAIRS**



HONDO NUEVO°



# **AFFINITY SERIES**



# **UPHOLSTERED SEATING**





MARMONY



#### FORMA SERIES



\*Laminates available on Forma Cube Only.

#### **MIX-UP SERIES**



TERRA SERIES

#### **BOULDER SEATING**

#### \*Temporarily Unavailable



# **KIDS FURNITURE**



# TRUGRAIN<sup>™</sup> TECHNOLOGY









\*Laminates available on Deluxe Nightstand, Deluxe Open Chest, Desk and Headboard Only.



# SAFEHOUSE SERIES



#### **SAFEDOOR**° PRODUCTS SAFEDOOR® RIVER GOLDEN AUTUMN SPRING TROPICAL CASCADING PATTERNS STONE SUNSET WATERFALL BLOSSOM BEACH WATERFALL PINE TEAK WOODGRAIN WOODGRAIN

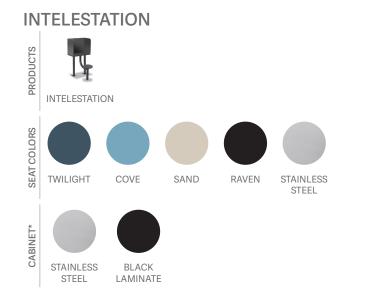
SEALED SEAM MATTRESSES



#### SEAMLESS MATTRESSES



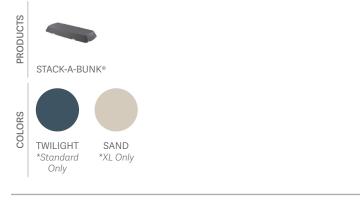




# 



#### STACK-A-BUNK°



# SAFESTORE



COLORS

BLACK

# FORTÉ<sup>®</sup> OCCASIONAL TABLE



# FORTÉ<sup>®</sup> CAFÉ TABLE



X-BASE TABLE




MULTI-PURPOSE & LEG STYLE TABLES



# JUPITER TABLE



# MAX-MASTER° TABLE



**OASIS° TABLE** PRODUCTS **OASIS®** SEAT COLORS TWILIGHT COVE CLAY SAGE SAND DOVE LAMINATES **KENSINGTON** WILD ASIAN PALISADES MONTANA CALCUTTA BLACK MAPLE CHERRY SUN OAK WALNUT MARBLE ALICANTE TITANIUM GAMETOP EVOLVE STAINLESS STEEL TOPS LEGS STAINLESS METALLIC BLACK

STEEL INLAY

SILVER

\*Stainless Steel with Quietcore available on 42" and 54" round only. \*Stainless Steel available on 30"x72" and 30"x96" only.

# NORIX

One Innovation Drive, West Chicago, Illinois 60185 Phone: 630-231-1331 | Toll Free: 800-234-4900 | Fax: 630-231-4343 10/23 | furniture@norix.com ©2023 Norix Group, Inc.

NORIX.COM

Municipal Inter