PROTÉGÉ™ BEDROOM SERIES

n

2


0 2 3



Protégé[™] Series


If you are looking for highly durable dorm or shelter furniture with a sleek design, look no further than Norix's Protégé[™] series – a value driven series of products designed for constant use in environments that historically have been institutional in nature.

Protégé[™] furniture offers an all steel construction that delivers reliable performance and outstanding value. The design and engineering is ideal for transitional housing and dormitory needs.



Benefits of Steel

With enhanced structural integrity, Protégé[™] steel beds also are equipped with fully welded end frames and mattress deck. Additionally, the entire series of products is bed-bug resistant due to its all-steel construction and includes high-impact laminate headboards and accents.



Bunkable Bed

Model #PROT100

Dimensions:

Overall: 86.5"L x 39.5"W x 34.9"H **Weight:** 88 lbs **Recommended Mattress:** 36"x80"



Bunkable Bed Options

- Bunking Kit includes two safety rails, one ladder, four bunk connectors, one wall mount bracket and hardware.
- Decorative wood grain laminate headboard that can also be used as a footboard (Wild Cherry Standard)
- Adjustable Glide Kit



Double Bunk Bed

Model #PROT200

Dimensions:

Overall: 86.5"L x 39.5"W x 68.4"H Weight: 182 lbs Recommended Mattress: 36"x80"

Double Bunk Bed Options

- Decorative wood grain laminate headboard that can also be used as a footboard (Wild Cherry Standard)
- Adjustable Glide Kit
- Bunk Extension Kit includes extenders and longer ladder

Color



*Due to differences in monitors, printers and materials, actual product colors may vary. Color chips are available for more accurate depiction of color.



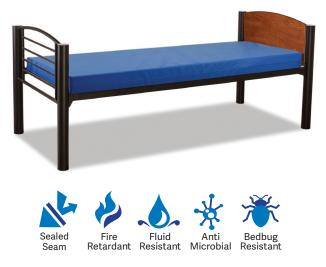
Durability

When safety, security and durability is top of mind, steel furniture stands the test of time, and provides the best value option, day in and day out – year after year.

- Bed-Bug Resistant
- Easy to Clean
- Protégé™ Beds have 24-gauge tubular steel cross-rods with tamper resistant hex fasteners

Transitions Mattress

Norix's best value dorm-sized mattress. Made especially for shelter and transitional housing environments. Densified fiber core for cushioned comfort with no inner springs and the option for a separate pillow. The breathable vent system repels oil, water, and bodily fluids. Polyurethane coated cover with welded seams for enhanced hygiene, security and durability.





Locker

Model #PROT810 Dimensions: Overall: 18"D x 18"W x 70"H Weight: 95 lbs



Nightstand Model #PROT700

Dimensions:

Overall: 18"D x 18"W x 24.8"H **Weight:** 38 lbs



Under Bed Storage

Model #PROT710

Dimensions:

Overall: 18.8"D x 38"W x 17.9"H **Weight:** 98 lbs AT NORIX, WE DESIGN INNOVATIVE, ROBUST FURNITURE THAT MEETS THE REAL-WORLD NEED FOR HUMANIZING CHALLENGING ENVIRONMENTS.



Individual attributes vary by product. See specification sheet for details



One Innovation Drive, West Chicago, Illinois 60185 Phone: 630-231-1331 | Toll Free: 800-234-4900 | Fax: 630-231-4343 12/22 | furniture@norix.com ©2023 Norix Group, Inc.

NORIX.COM